




6

Jenny Dooley Bob Obee





CONTENTS

	Vocabulary	Grammar						
Hello again! (pp. 4-7)	Numbers (60-100) Things in a house (bookcase, CD player, computer, curtains, cushion, guitar, mobile phone, roller skates, wardrobe)	Prepositions of place Plurals There is – There are						
Storybook Characters (pp. 8-21)	Adjectives (beautiful, brave, fat, kind, old, poor, short, tall, thin, ugly, young) Appearance (beard, curly hair, dark hair, fair hair, freckles, glasses, moustache, pointed ears, ponytail, straight hair)	Possessive case The verb 'to be' Possessive adjectives The verb 'have got' The verb 'can'						
2 Camping (pp. 22-35)	Camping (binoculars, compass, map, raincoat, rope, rucksack, sleeping bag, torch) Camping rules (drop litter, feed wild animals, light a campfire, make noise, pick wild fruit, put up a tent)	like + <i>-ing</i> Present continuous must/mustn't						
Wonder Tales 1 (pp. 36-37) The Crack	ed Pot (Value: We are all useful in our own way!							
3 Family Life (pp. 38-51)	Time Chores (do the dishes, do the shopping, feed the fish, make my bed, set the table, take out the rubbish, walk the dog, water the plants) Daily routine (cook, do my homework, go jogging, have a shower, listen to music, ride a horse, tidy my room, visit my grandparents)	Adverbs of frequency						
4 Our Food (pp. 52-65)	coconut, corn, cucumber, flour, grapes, hot	a/an a lot of some/any						
A World of Wonder 1 (Modules 1-4) (p	p. 00-0 /)							
A World of Wonder 1 (Modules 1-4) (p 5 Animal Homes (pp. 68-81)	Animal homes (burrow, coop, den, kennel, nest, shed, stable, tree hollow) Animals (camel, cow, deer, dolphin, duck, gorilla, lizard, penguin, polar bear, python, shark, squirrel, tortoise, whale) Habitats (desert, ocean, jungle, polar region)	Comparatives Superlatives						
5 Animal Homes	Animal homes (burrow, coop, den, kennel, nest, shed, stable, tree hollow) Animals (camel, cow, deer, dolphin, duck, gorilla, lizard, penguin, polar bear, python, shark, squirrel, tortoise, whale)							
5 Animal Homes (pp. 68-81) 6 Where we live (pp. 82-95)	Animal homes (burrow, coop, den, kennel, nest, shed, stable, tree hollow) Animals (camel, cow, deer, dolphin, duck, gorilla, lizard, penguin, polar bear, python, shark, squirrel, tortoise, whale) Habitats (desert, ocean, jungle, polar region) Places (baker's, bank, butcher's, hospital, hotel, library, market, museum, post office, sports centre) Natural features (beach, forest, island, lake,	Superlatives was/were						
5 Animal Homes (pp. 68-81) 6 Where we live (pp. 82-95)	Animal homes (burrow, coop, den, kennel, nest, shed, stable, tree hollow) Animals (camel, cow, deer, dolphin, duck, gorilla, lizard, penguin, polar bear, python, shark, squirrel, tortoise, whale) Habitats (desert, ocean, jungle, polar region) Places (baker's, bank, butcher's, hospital, hotel, library, market, museum, post office, sports centre) Natural features (beach, forest, island, lake, mountain, river)	Superlatives was/were						

Mega Wonder Quiz (p. 128)

KEY TO SYMBOLS







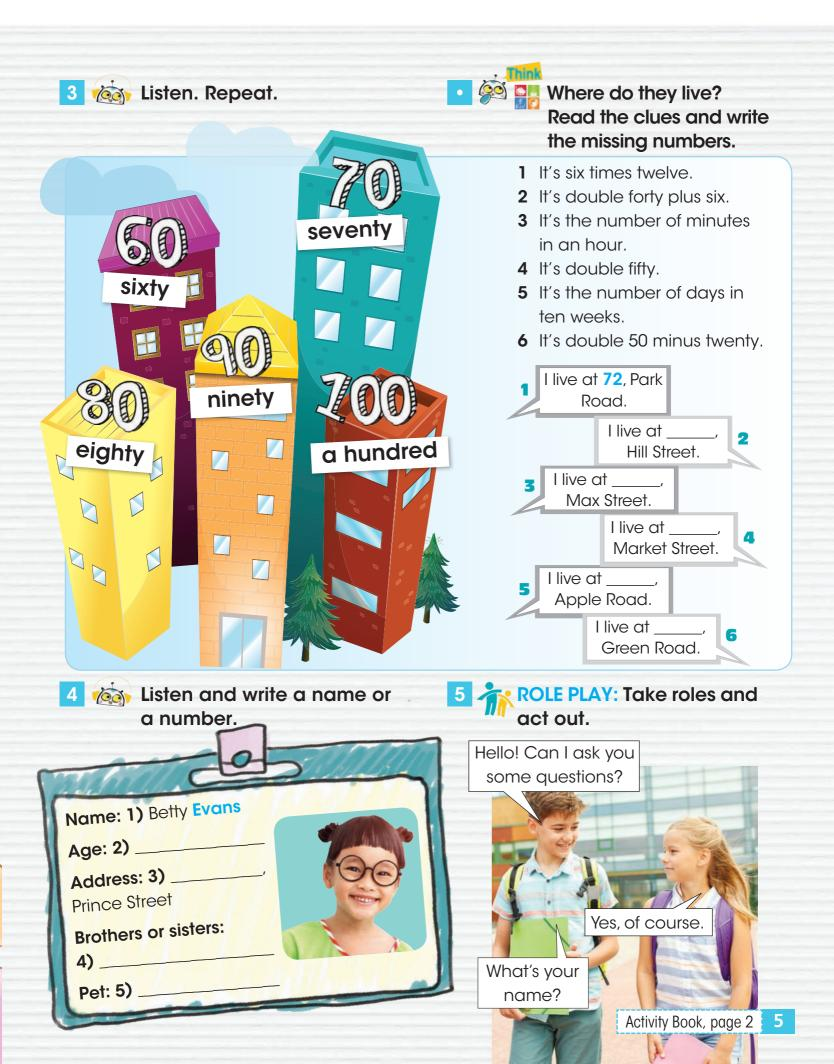


Thinking Skills	Project	CLIL	Sounds and Words				
Lateral thinking							
Applying world knowledge Recalling information Interpreting visual information Organising and selecting ideas Creative thinking	My Favourite Book (Literature)	Punctuation (English)	• oo boot root cook book poor floor				
Applying world knowledge Creative thinking Interpreting information Interpreting visual information Organising and selecting ideas	Camping Rules (Social Science)	Map symbols (Geography)	• -ing going giving winning				
Self-reflection Recalling information Creative thinking Organising and selecting ideas Logical/Mathematical thinking Interpreting visual information	My Caring, Sharing Family! (Social Science)	What time is it? <i>(Maths)</i>	• Third person singular sleeps teaches flies				
Applying world knowledge Interpreting information Interpreting visual information Mathematical thinking Recalling information Self-reflection Organising and selecting ideas	My Food Diary! (Science)	Animals that give us milk (Science)	• ea meat wheat bread spread				
·	·	·					
Applying world knowledge Interpreting information Self-reflection Organising and selecting ideas	Amazing Animals! (Science)	Carnivores, Herbivores, Omnivores (Science)	• double letters bee squirrel gorilla deer giraffe hippo				
Applying world knowledge Interpreting visual information Recalling information Organising and selecting ideas Interpreting information	Sweet Memories (History)	Happy Clean Neighbourhoods (Social Science)	Compound nouns funfair train station				
Applying world knowledge Recalling information Organising and selecting ideas	Back in Time! (History)	History Detectives (History)	• er – or footballer singer				

Applying world knowledge Recalling information Organising and selecting ideas Logical/Mathematical thinking	Back in Time! (History)	History Defectives (History)	• er – or footballer singer sailor inventor
Interpreting visual information Applying world knowledge Identifying information Logical thinking Organising and selecting ideas	Holiday Plans (Geography)	Compass points (Geography)	• wh - w when walk









7 Look, read and write.

1 It's next to the bed. You can play music with this.	guitar
2 It's on the bed. You can call your friends with this.	
3 They're under the chair. You can put them on your feet.	
4 It's next to the chair. You can sit on it.	
5 It's in front of the curtains. You can do your homework with this.	
6 It's in the wardrobe. You can listen to music with this.	



A: What's that over there?B: Where?

A: Next to the bed.B: It's a guitar.

There's one elephant.

There are two elephants.

bird - birds octopus - octopuses butterfly - butterflies mouse – mice sheep – sheep fish – fish





I spy with my little eye something beginning with 's'!




9 Look at Ex. 8 again. Count and complete.

- 1 There are two **sheep**.
- 2 There are three _____.
- **3** There are four _____.
- **4** There are five _____.

5 There are six ______.

6 There are seven_____

Storybook Characters



5

Lady from *Lady* and the Tramp is based on a real dog!

- Look at the picture. What's the name of the story? Who are the characters in it? Who's your favourite book character?
- 2 Who are the good characters? Who are the bad characters? Which story takes place in a castle? Which story takes place in a forest? Tell the class.



Language in Action



2 樐 Listen and match.

A kind **B** shorf **C** brave **D** young

I'm Puss in Boots – yes, that's right! I'm **1) B** and **2)** _____ – yes, that's right! I'm Puss in Boots, I'm in a book! I'm Puss in Boots – yes, that's right!

I'm Peter Pan – yes, that's right! I'm **3)** ____ and **4)** ____ – yes, that's right! I'm Peter Pan, I'm in a book! I'm Peter Pan – yes, that's right!







No, he isn't. He's fat! Look at his small crown!



3 🔡 Read and circle.



Hello, I 1) am/ is Hansel and this is 2) my / your sister, Gretel. Is that 3) its / our house? No, it 4) is / isn't, but it 5) are / is a very sweet house!



Jack and the Beanstalk

Jack 11) is / are short and thin, but 12) she's / he's very brave! Look at the giant. 13) It's / He's tall and fat! Oh, no! That's 14) his / their chicken, not Jack's. Run, Jack!



Snow White and the Seven Dwarfs

Look at the woman with the apple. She **6)** is / isn't young. She **7)** is / are very old! Look at Snow White. She **8)** is / isn't in **9)** his / her house. Snow White **10)** am / is beautiful and kind!




Activity Book, pages 6-7

Are you brave?

World Book Day!






TALKING POINT

- 3 kisten and read. Make a new dialogue with your friend.
 - Alice: Ah, there you are, **Bob**! Who are you today?
 - Bob: I'm Puss in Boots. I'm small, but I'm kind and brave.
 - Alice: I'm Rapunzel. Look at my long hair!
 - Bob: You're very beautiful.
 - Alice: Thank you. Happy World Book Day!





2 Read and complete. Then look and write yes or no.



Describing appearance



Look again, read and complete. Use: has, hasn't, have or haven't.

- 1 Captain Hook hasn't got fair hair.
- 2 Joy and Sadness got short hair.
- 3 Merida and Rapunzel _____ 6 Sleepy and Happy _____ got dark hair.
- 4 Rapunzel _____ got fair hair. **5** Sadness _____ got glasses.
 - got moustaches.





Title of the book: Peter Pan Author: J. M. Barrie Favourite Character: Peter Pan Description: Peter Pan is a boy from Neverland. He's twelve years old. He's got red hair, brown eyes and pointed ears. His clothes are green. Peter Pan can fly!

Reading

and Writing

300

Personality: Peter Pan is very clever and strong. He's brave, too!

I give this book 10 points out of 10.

Sam, 11

My Favourite

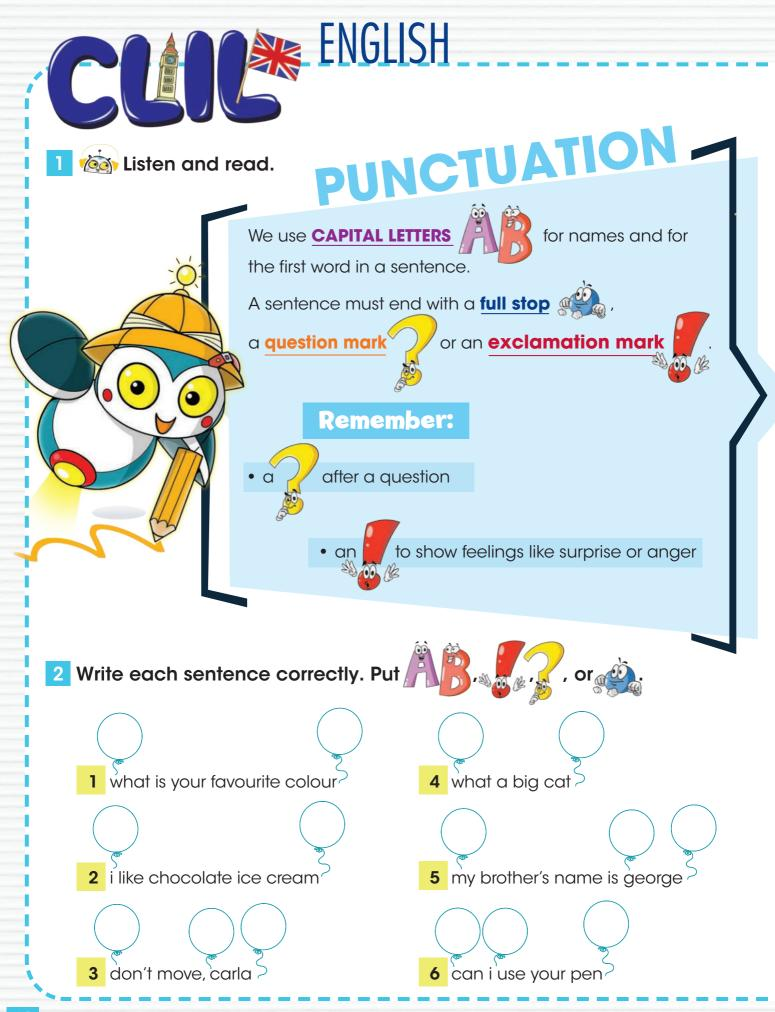
- Listen and read. Underline.
 - 1 Peter Pan is <u>twelve</u>/ twenty years old.
 - 2 He's from Greenland/ Neverland.
 - 3 He's got dark/red hair.
 - 4 He's got green/brown eyes.
 - 5 He can/can't fly.
 - 6 He's very brave/poor.

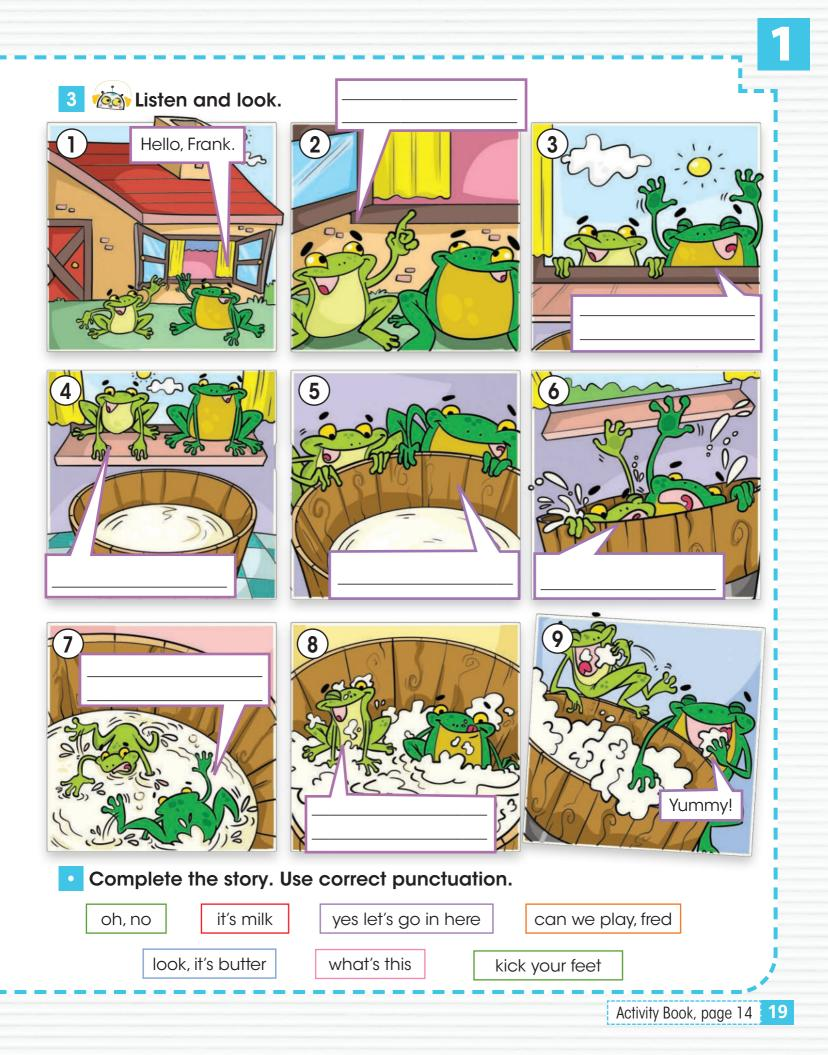
Tell the class.

- What's your favourite book?
- Who's your favourite character?
- What does he/she look like?
- What is he/she like?
- What can he/she do?

5

Make your own My Favourite Book project. Present it to the class.





Same Spelling – Different Sound! Listen. Look. Say.



2 Look, read and complete the sentences with a rhyming word.



Poor **Baloo** is in

the _____ .



Captain **Hook** likes to _____.

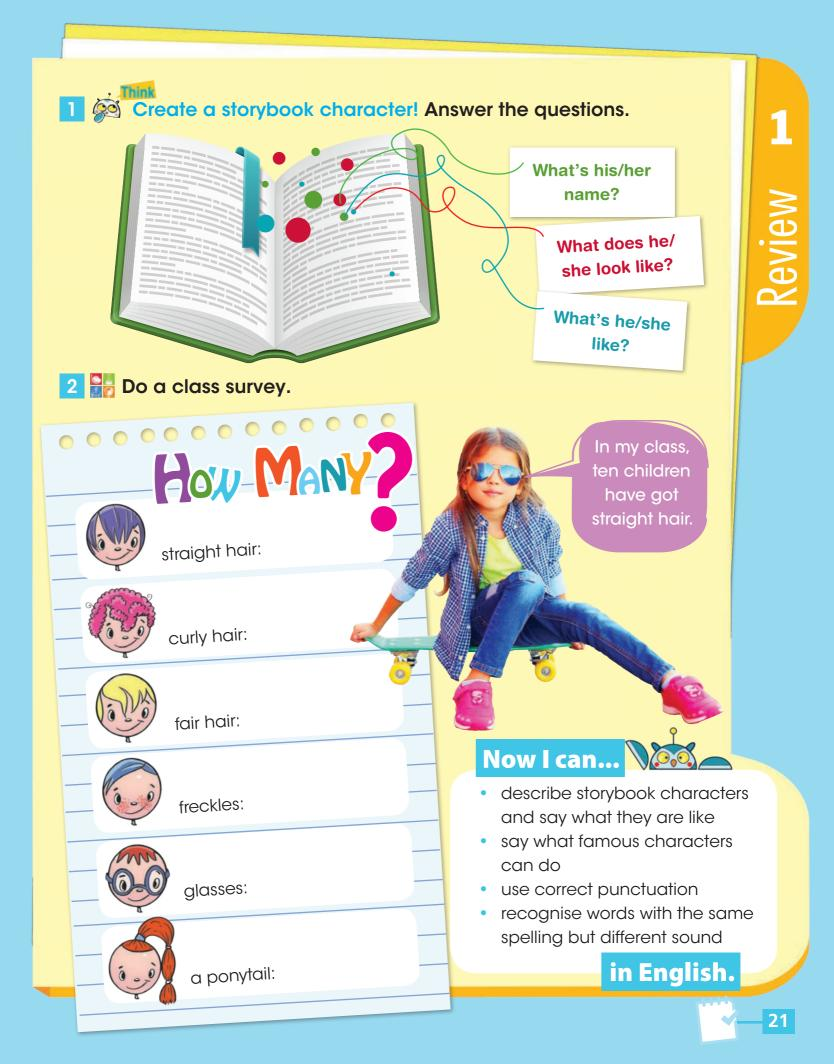


The secret **door** is in the _____.

3 Match the words with the same sound. Then say.







2 Camping *





WOND

22

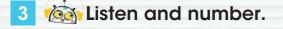
Time to Wonder 2

1 Look at the picture. Where are they? Where are they going to sleep? Do you go camping with your family?

2 🎢 What do you like doing when you go camping? Talk with your friend.



A: I like fishing.B: So do I!/Really? I like swimming!





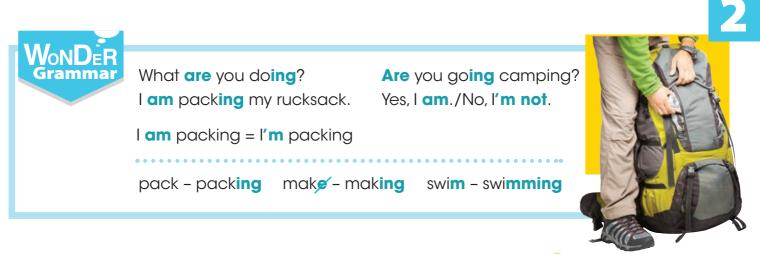
Which sounds are natural? Which sounds are man-made? Tell the class.

The sound of an owl is natural.

Language in Action

1 keep warm? to find our way?





kisten and draw lines. 3



the birds.





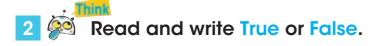
1	Pat Pat is looking at the birds.	4	Judy
2	Bill	5	Mandy
3	Carl	6	Steve

Imagine you are at the park. What are you doing? Tell your friend.









- 1 The children are going on a school camping trip.
- 2 Cody's dad is helping the children.
- 3 Carlos is making a mess.
- 4 Cody's things are in his sleeping bag.

TALKING POINT

3 kisten and read. Make a new dialogue with your friend.


- Larry: Diana, what are you doing?
- Diana: I'm getting ready for our school camping trip. Can you help me, Larry?
- Larry: Yes, of course. Make sure you pack a torch and a map.
- Diana: Is that everything?
- Larry: Well, ... you also need your sleeping bag!
- Diana: Got it! I think I'm ready now.

Activity Book, pages 20-21 27

True

Language in Action

1 🧑 Complete. Then listen and check.



2 🔡 🁬 Read and match. Then take roles and act out.

- A: Can I feed the bear?
 B: No! We mustn't feed wild animals.
- 2 A: I'm cold! Shall we light a campfire?B: Good idea! Let's get some wood!
- 3 A: Shall we put these bottles in the bin?B: Yes! We mustn't drop litter!
- 4 A: Can I eat these berries?B: No! We mustn't eat wild fruit.
- 5 A: Shall we put up the tent now?B: No! Let's have something to eat first.
- 6 A: Shall we sing a song?B: No! We mustn't make any noise!



Camping actions

You **must** stay away from wild animals.

You **mustn't** go near wild animals.

Complete. Use: must or mustn't. Then choose. 3



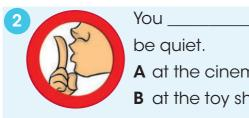
WONDER Grammar

You mustn't feed the animals. A at the funfair

B at the zoo



You _ talk to the driver. A on a bus **B** on a plane



be quiet. A at the cinema **B** at the toy shop

You keep your dog on a lead. A at a sweet shop **B** at a park



You ____ eat in class. A at school

B at the café



You _ run. **A** at the swimming pool **B** at the park





2 Choose and say.

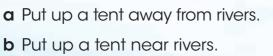


a Drink water from rivers.**b** Drink bottled water.



a Hang food from tall trees.**b** Keep food in tents.







a Cook inside a tent.b Cook away from tents or trees.



a Stay away from wild animals.b Feed wild animals.



a Light a campfire near trees.b Light a campfire away from trees.



a Swim alone.

b Swim with your family.

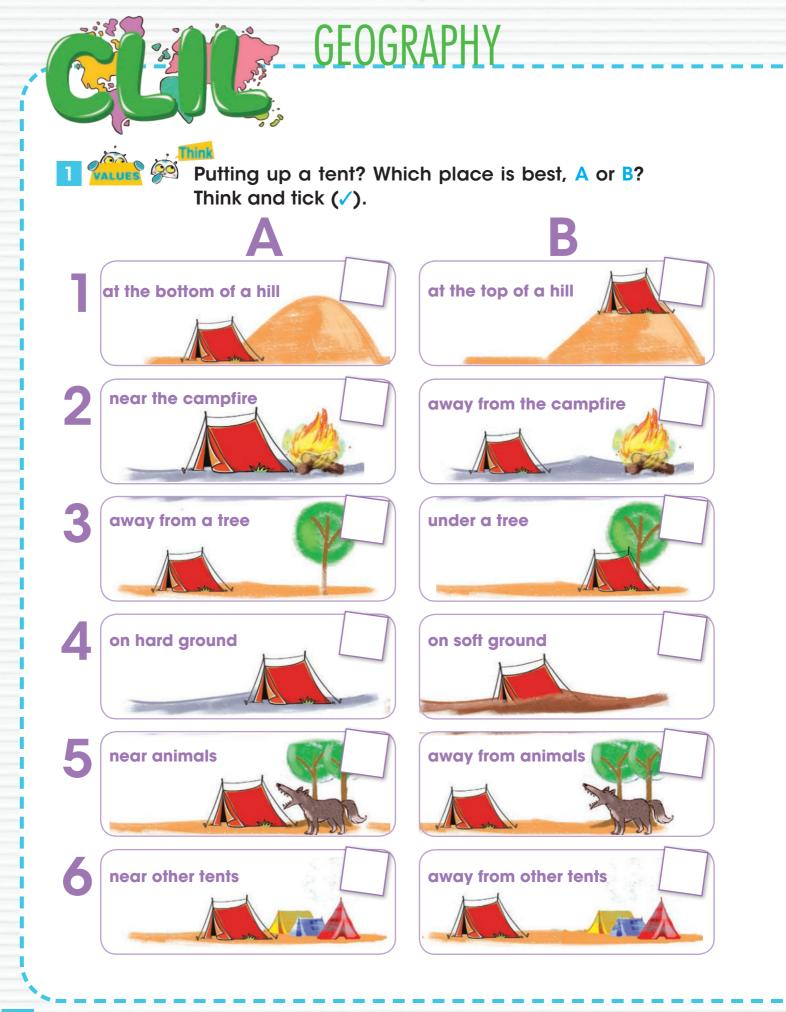


a Go for walks with your family.b Go for walks alone.


It's safe to ... / It isn't safe to



with your camping rules. Present your project to the class.



2 How many? Look and write next to the symbols. Then say.

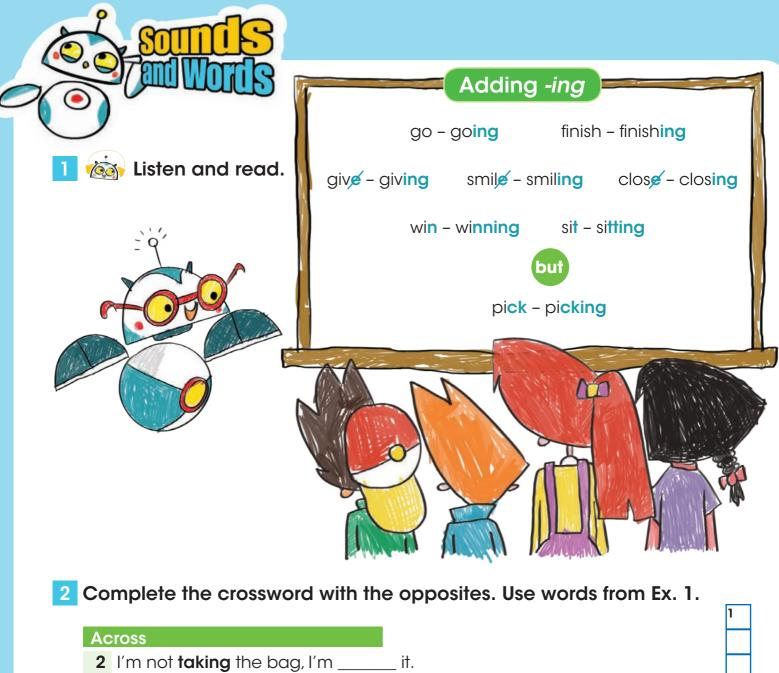


By Julie) train station 🔿 telephone camping area information point footpath > picnic area 💑 cycling area parking area

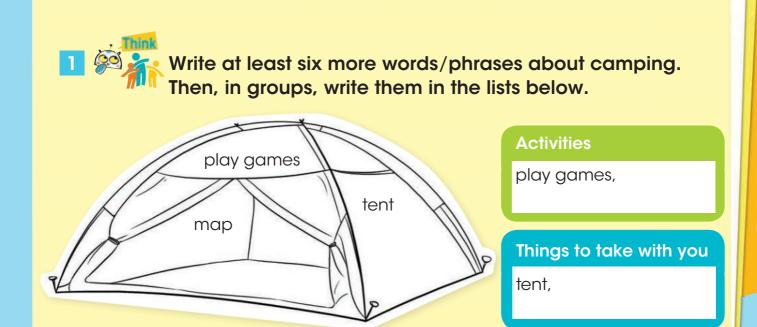
There are two train stations.

3


Make your own One Foot Island poster. Present it to the class.



2	1 m noi iaking ine bag, i m	_ 11.											
6	We're starting now, not											ľ	
7	Are the shops opening or		2			3]						
	now?							4			5		
8	Kim's not crying , she's				6	-							
						-				-			
Dc	wn	7				-							
1	She isn't dropping litter, she's												
	it up.			8									
3	l'm not staying , l'm			•									
4	You're losing, we're									l			
5	No standing , only								W		de	r	3
									VV			Λ	
									E	X			S
ity D									E RE	S 0			



2 What are the rules? Read and say.



We mustn't swim.



- say which sounds are natural and which sounds are man-made
- describe actions happening now
- talk and write about camping rules
- say where it is safe to put up a tent
- understand symbols on a map
- spell verbs in the present continuous form

in English.



The Cracked Pot A story from China

Listen and read. What is the cracked pot useful for?

inder



