



BOOK



CONTENTS

Hello again!	2
1 Storybook Characters	5
2 Camping	17
3 Family Life	29
4 Our Food	41
5 Animal Homes	53
6 Where we live	
7 In the past	77
8 Getting around	89
Grammar Reference	101
Extra Communication Activities	104
Extra Check 1 (Modules 1-2)	112
Extra Check 2 (Modules 3-4)	114
Extra Check 3 (Modules 5-6)	116
Extra Check 4 (Modules 7-8)	118

Jenny Dooley - Bob Obee



Express Publishing

Hello again!

- Circle the odd one out. Match to the reasons.
 - 1 (violin) summer winter spring
 - 2 biscuit pizza popcorn blue
 - 3 March June Grandma April
 - 4 Monday Friday dog Sunday
 - 5 rabbit hip hop cat butterfly
 - 6 red rice yellow green

- A It isn't a colour.
- **B** It isn't an animal.
- C It isn't food.
- It isn't a month.
- E It isn't a day.
- F It isn't a season.
- Read and complete. Use the words from Ex. 1.



Hello, I'm Cody, Elsa's brother. I like music. I can play the 1) violin really well.



Hi! I'm Elsa. My favourite colour is

I often help

3) _____ with her projects because

I like technology.



Hello, I'm Carlos. I've got a pet

4)

Chico, I like dancing, especially

5) ! I also like

playing video games.



Hello, everyone! I'm Tara. I like sport a lot. I also like food. My favourite food is **6)** _____

What's your favourite food?



Read and write the numbers.

Numbers in my life!



My age: 1) _____

Five times my age: 2) _____

My age plus fifty-five: 3) _____

The number of friends I have plus forty: 4)

The ages of my mum and dad together: 5) _____

My house number plus twenty: 6)

4 Look, read and write.



1 computer	3	5	7
2	4	6	8

5 Look at the picture in Ex. 4 again and write yes or no.


1	The desk is next to the bookcase.	no
2	The computer is under the desk.	
3	The cushion is in front of the bed.	
4	The CD player is in the bookcase.	
5	The roller skates are in front of the wardrobe.	
6	The chair is in front of the hed	

6 Complete the table.

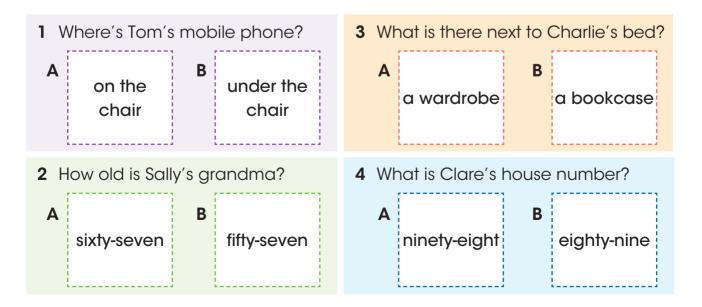
singular	bird		octopus	butterfly		fish
plural	birds	mice			sheep	

7 Mink

Look and write sentences.

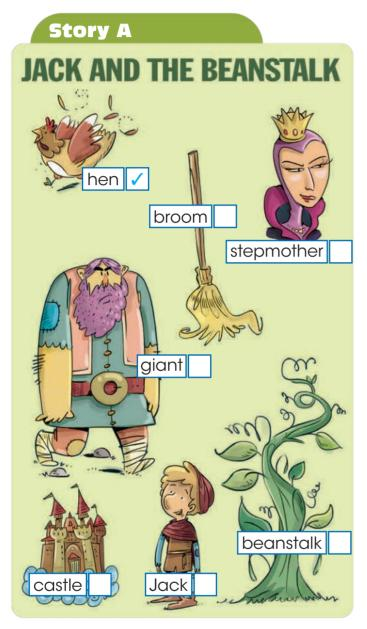


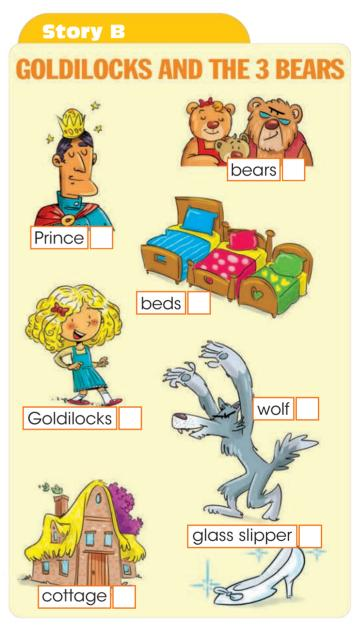
8 Read and find the STEER! Then listen and circle.



Storybook Characters 1

Do you know the stories? Read and put a tick (\checkmark) or a cross (\times).





2 Look again and answer the questions.

1 Who's the good character?

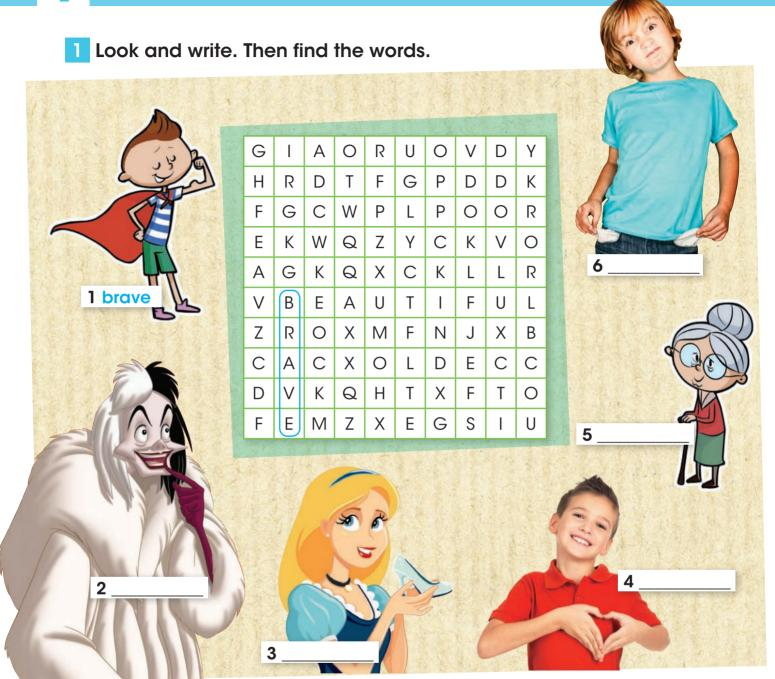
2 Who's the bad character?

1 Where does it take place?

2 Where do the bears find Goldilocks?

Story





2 Write the opposites.

- 1 Cinderella is **beautiful**, but the Hulk is **ugly**.
- **2** My mum is **young**, but my grandma is quite _____.
- **3** Mowgli is **thin**, but Baloo is ______.
- 4 Jack is **short**, but the giant is very _____.



3	Read	and	tick	(⁄)	

1	a I am eight years old.	✓
	b I are eight years old.	

2 a Are she kind?

3	a He isn't very tall.	
	b He aren't very tall.	

4 a We is brothers.

b We are brothers.

4 Read and underline. Then match.

Hello! 1) My/Her name is Tinker Bell.
I 2) is/am short and thin. What colour
3) are/is my dress?
Green!

This is Violet and 4) her/his family. They 5) are/is The Incredibles. Look at Violet's mum and dad. 6) She/Her name is Helen and 7) his/their name is Bob. They 8) is/are all very brave!

They 9) is/are short and yellow. What are 10) his/ their names? The Minions!





1 Complete the speech bubbles. Then match them to the pictures.









Look at me, Miss!
I'm Peter Pan! I can fly!

c I'm small, but I'm clever and b____!

b I'm my g____, Miss! He's my favourite book character!

d You're very
b_____today!

2 Read and write the names.

1 She can fly!

- Elsa
- 2 His favourite book character is his grandpa.
- ____

3 Her hair is long.

- ____
- 4 He's small, but he's clever and brave!



3 Find the words and complete.

braveolduglykindtallyoung



1 Is she brave? Yes, she is.



3 Is she No, she's beautiful.



5 Is he No, he's old.



2 Are they _ Yes, they are.



4 Are they No, they are young.



6 Are they No, they are short.



Look, read and complete.

beautiful and kind Jack

Snow White

brave

short and thin


Anna: Who are you today, Liam?

Liam: I'm 1) Jack. I'm 2) _____

but I'm very **3)** _____.

Anna: I'm **4)** ______

ľm **5)** _____





Look, read and match.







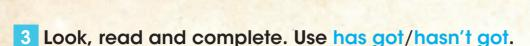


- 1 He's got straight fair hair and a moustache.
- C
- 2 She's got straight dark hair and glasses.
- 3 He's got curly fair hair and freckles.
- 4 She's got curly dark hair and glasses.
- 2 Circle the differences. Complete.





- 1 In picture A, Mummy's got curly hair. She hasn't got straight hair.
- 2 In picture _____, Daddy hasn't got a ______. He has got a moustache.
- 3 In picture _____, the girl's got long hair. She hasn't got _____ hair.
- 4 In picture _____, the boy hasn't got ______.
- **5** In picture _____, Grandma hasn't got _____ hair. She's got fair hair.
- 6 In picture _____, Grandpa has got a beard. He hasn't got a ______.





This is a giant. He 1) has got dark hair. He 2) ______ fair hair. He 3) _____ a moustache, but he 4) _____ a beard.

This is Merida. Merida	a 5) straight hair. She
6)	curly hair. Merida 7)
freckles, too! She 8)	glasses.

4 Read, choose and complete.

Harry Potter is a(n) 1) young boy. He 2) _____ green eyes and dark **3)** ______ . He's got glasses, too. Harry **4)** _____ a family. **5)** _____ best friends 6) _____ Ron and Hermione. Ron is tall and thin. He's got red hair and freckles. Hermione is very clever and kind. **7)** ______ fair hair? No, **8)** ______. **9)** hair is brown. Harry, Ron and Hermione 10) _____ magical powers. They can fly on a broom and do magic! 1 A old (B) young C curly B has got 2 A is C have got 3 A head **B** ears C hair 4 A haven't got B isn't C hasn't got 5 A Its **B** Her C His 6 A are B is C have got B Is she **7** A She has got C Has she got A she isn't B she hasn't C she has A His **B** Her C Their

C haven't got

B have got

10 A are



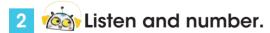



- 1 Asterix is tall.
- **2** He is brave.
- 3 He's got dark hair.


Yes	NO
	✓

- 4 He's got a moustache.
- **5** He's got a beard.
- **6** His clothes are yellow.

Yes	NO









Read and complete.

My Favourite Character!

Favourite Character: Cinderella

Description: Cinderella is 1) young and

2) b_____. She's got long 3) f_____

hair and 4) b_____ eyes.

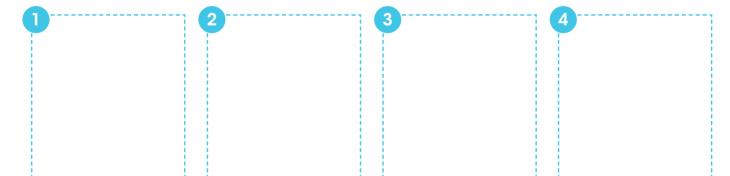
Her **5) c____** are blue, too!

Personality: Cinderella is kind and 6) b_____

Olivia, 10

4 Read and find the STICKERS!

- 1 She's got long, red hair and green eyes.
- 2 He's got short, red hair and glasses.
- **3** She's got short, fair hair and blue eyes.
- **4** He's got short, dark hair and a moustache.




CUL

ENGLISH



- 1 Read and choose.
 - a Where do you live?
 b Where do you live.
 - **a** Wow, look at this house?
 - **b** Wow, look at this house!
 - a Is this your basket!b Is this your basket?
 - a This is my sister, Mary?b This is my sister, Mary.

- a Come on, we are late!b Come on, we are late?
- a How old are you?b How old are you!
- a Look at this pretty doll?b Look at this pretty doll!
- a Let's go to the park!b Let's go to the park?
- 2 Read and colour the apples with the correct sentences.







1 Colour the words with the same sound.

- 1 boot stop root
- 2 long cook book
- 3 poor floor old
- 2 Read, choose and complete.



1 Can you read Little Red Riding Hood to me, please?



2 Why is your _____ blue?



3 Can you open the _____ for me, please?



4 You can see a lot of animals at the _____



5 I like salty _____!



6 There's a cat on the _____









Have you got freckles?



He's got a



0

Is Obelix thin?



4

Is Puss in Boots brave?



ls he kind?



7

Is Rapunzel ugly?



Has Pinocchio got dark hair?



What does Harry Potter look like?



How old is Peter Pan?



Has he got a moustache?



MISS





4

Have you got curly hair?



Is your mum tall?



13

What is Peter Pan like?



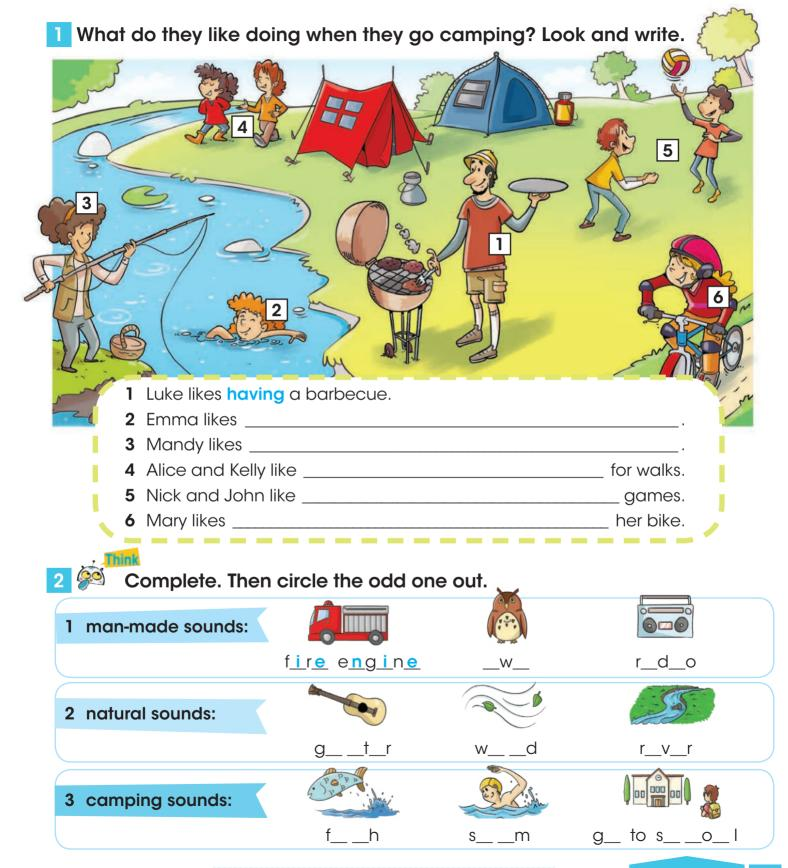


Has she got red



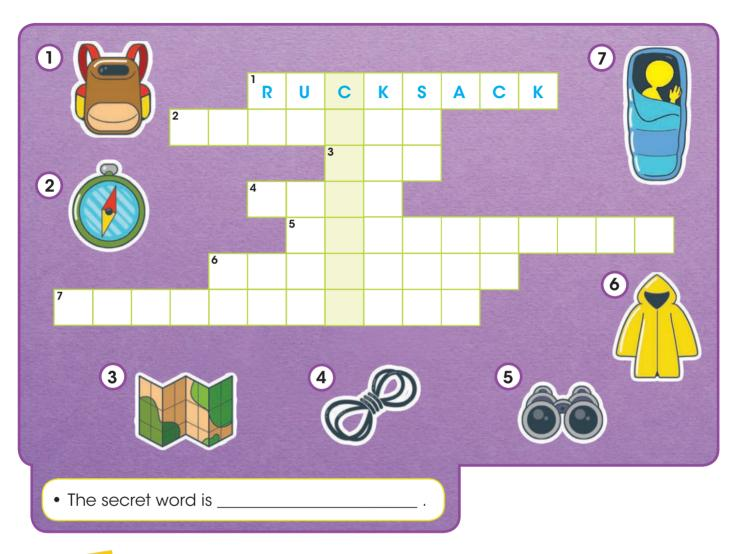


2





1 Complete and find the secret word.



2 Read and write.

1	You use this to climb a mountain.	rope
2	You put things in this.	
3	You use this when it's dark.	
4	You can sleep in this.	
5	You wear this when you don't want to get wet.	
6	You use these to see something far away	



3 Read and circle.

- 1 I am packing / packing my clothes for my camping holiday.
- 2 Look! Harry and Jessica are have / having a barbecue.
- 3 Mary not going / isn't going camping.
- 4 Is / Are dad wearing a raincoat?
- 5 Are / Is you fishing in the river?
- **6** They **going** / **are going** for a walk in the park.

4 Write the questions. Then look and answer them.

1



she/sleep in her bed Is she sleeping in her bed? No, she isn't. She's sleeping in her sleeping bag. 3



they/read a book

2



she/wear a T-shirt

4



he/hold a rope

1	Read and put a tick () or a cross	(X).	
1	A The children are going on a school camping trip.B The children are going to school.	✓	
2	A Tara is helping them pack.B ROLO is helping them pack.		
3	A They are packing a torch and a map.B They are packing a camera and a tent.		
4	A Cody is trying to get his rucksack in his sleeping bag.B Cody is trying to get his sleeping bag in his rucksack.		

2 Read and tick (🗸).

10		ROLO	Elsa	Cody	Carlos
1	We're getting ready.			✓	
2	Make sure you pack a torch.				
3	What's the matter?				
4	Is your sleeping bag in your rucksack?				





4 Circle eight words.



5 Read and complete. Use the words from Ex. 4.

Helen: Hi, Anna!

Anna: Hi, Helen! I'm so happy to see you! What are you

1) doing?

Helen: I'm getting ready for a 2) _____ in the

3) _____ with my family.

Anna: Make **4)** _____ you take a **5)** _____.

You don't want to get lost!

Helen: You're right.

Anna: And remember to wear your 6) _____

Helen: 17) _____! Talk later.

Anna: 8) _____







1 Match. Then write.

1	feed	litter
2	drop	a campfire
3	put up	wild fruit
4	make	a tent
5	light	wild animals
6	pick	noise

1	feed wild animals
2	
3	
4	
5	
_	

2 Which picture? Look, read and tick (🗸).





1	The woman is lighting a campfire.
2	The dog is making noise.
3	The man is looking at some birds.

og

	5	The	girl	is	putting	up	a	tent
--	---	-----	------	----	---------	----	---	------


Picture A	Picture B		
✓			




3 Read and write.

- Don't eat before you swim.
- Listen to your teacher.
- Swim with a friend.

- Do your homework.
- Don't run around the pool.
- Don't make noise.

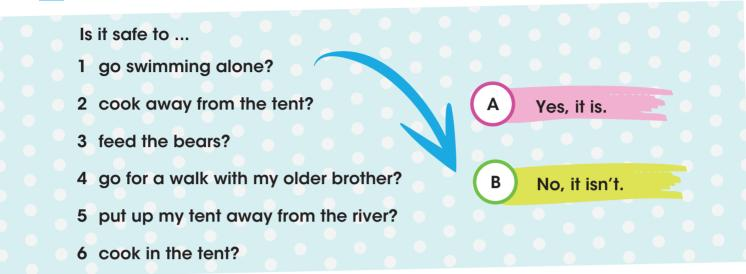


4 Read and complete. Use must or mustn't and the verbs in the box.









2 Listen and draw lines.





3 Read, choose and complete. Dear Molly, pear Hello, from sunny France! We're camping 1) near a small town. camping It's beautiful here. It's early, but Dad is making 2) _____ for us. We're all hungry! Mum 3) _____ getting some water is from the **4)** _____ and Robbie is still **5)** _____. sleeping Our dog, Snappy, is running after the 6) _____. breakfast He's keeping them away from our food. What a 7)_____ dog! bees We're having a lot of fun - 8) is great! river Take care, clever

4 Read again and find the STOKES!

Harry

1 Harry is camping in this country.

3 Mum is doing this.

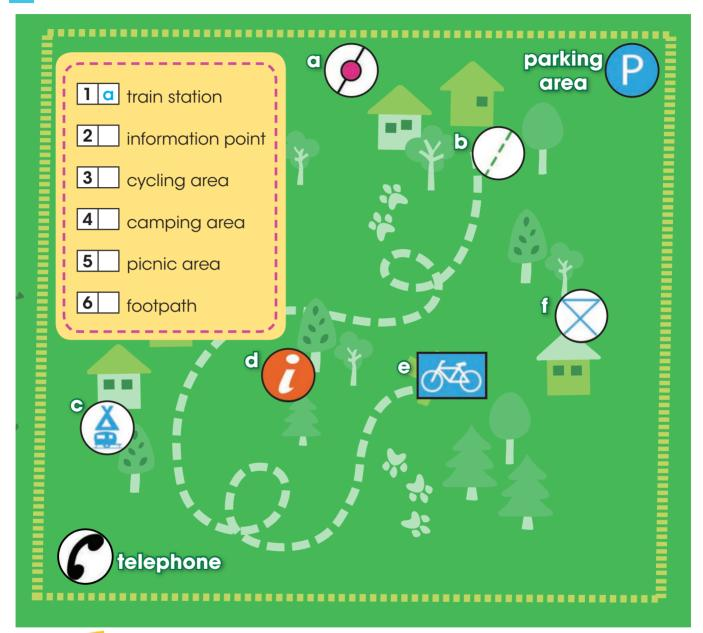
4 Snappy is running after them.

5 Over to you: Imagine you are camping with your family. Write an email to your friend telling him/her about it. Use the email in Ex. 3 as a model.



GEOGRAPHY

1 Look, read and match.



- 2 Where are they? Look again, read and write.
 - 1 John: I'm riding my bike! He's at the cycling area.
 - **2 Daisy:** I'm going for a walk.
- 3 Jack: I'm having a barbecue.
- **4 Jim and Lilly:** We're putting up the tents.





1 What's next? Choose and write.



2 Look, read and complete.



1 Jane is standing (stand) next to the boys and she's ______ (make) a lot of noise!



2 Jack is _____ (sit) in the sun and ____ (eat) a big bun!



3 They're _____ (swim) in the sea and _____ (look) at you and me!



4 I'm _____ (open) the door and _____ (smile) to you all!





LET'S PLAY!



3 What's this?



Name two camping rules. 0 Is it safe to eat before you swim?

STARU

4

What's this?

5 PLAY AGAIN!

6

We mustn't We mustn't



0

She's packing her

1

2

Imagine you are camping. What are you doing?

9

What's this?

8 What is he

reading?



We must ... a tent away from rivers.



14

She ... looking at some birds.

Say three things you can take with you when you go camping.



He 18



MISS A TURN!

16

We mustn't ...

